




ARTICLES

ACTIVITIES



#### Travel with the Tooth Fairy

See how the Tooth Fairy and her friends collect lost teeth around the world.


- 4 Kids want to know!
- 19 Brush and floss with a robot
- 20 Where should you keep your toothbrush?

#### Shop with a robot

Grab a friend and play the game that shows you how to shop for your smile.

- 5 Crack the robot code
- 14 Keep your guard up
- 22 Name your toothbrush

#### ARTS & CRAFTS



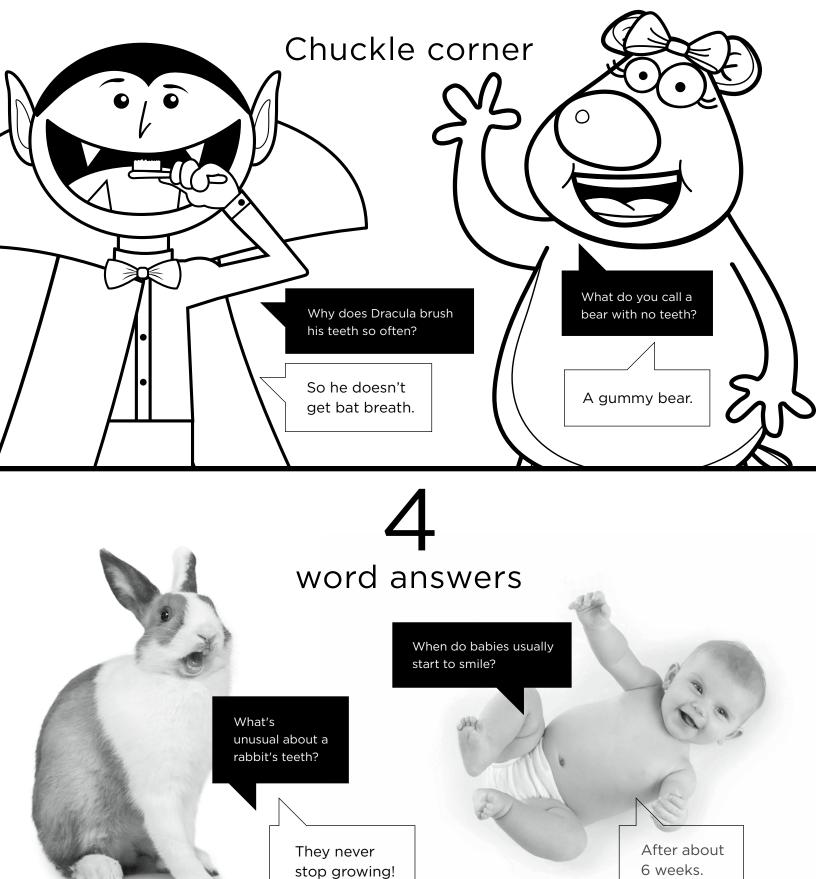
#### Defeat your mouth monsters!

Color pictures of some no-good beasts and show them who's boss.

- 6 Experiment: Fab floss
- 7 Keep track of your lost teeth
- 11 Craft corner: Robot toothbrush holder
- 16 Mouth-friendly recipe: Frozen yogurt buttons
- 17 Get to know your teeth
- 23 Silly smiles

© Copyright 2019 Delta Dental Plans Association. All Rights Reserved. "Delta Dental" refers to the national network of 39 independent Delta Dental companies that provide dental insurance.

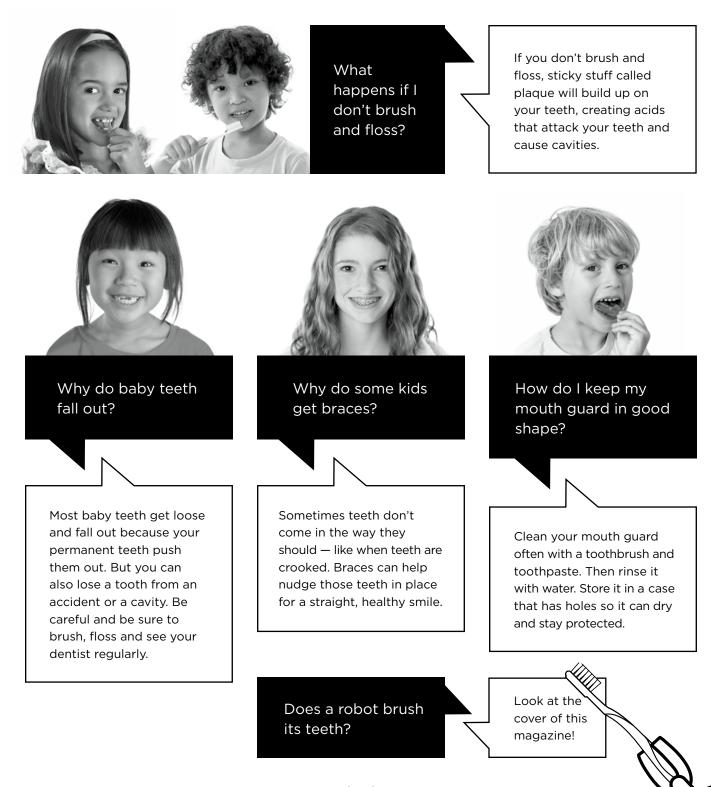
### grin! 🕅 🕷 🗖 🗊



# grin! 🕅 🕷 🗊 🗖

# Kids want to know!

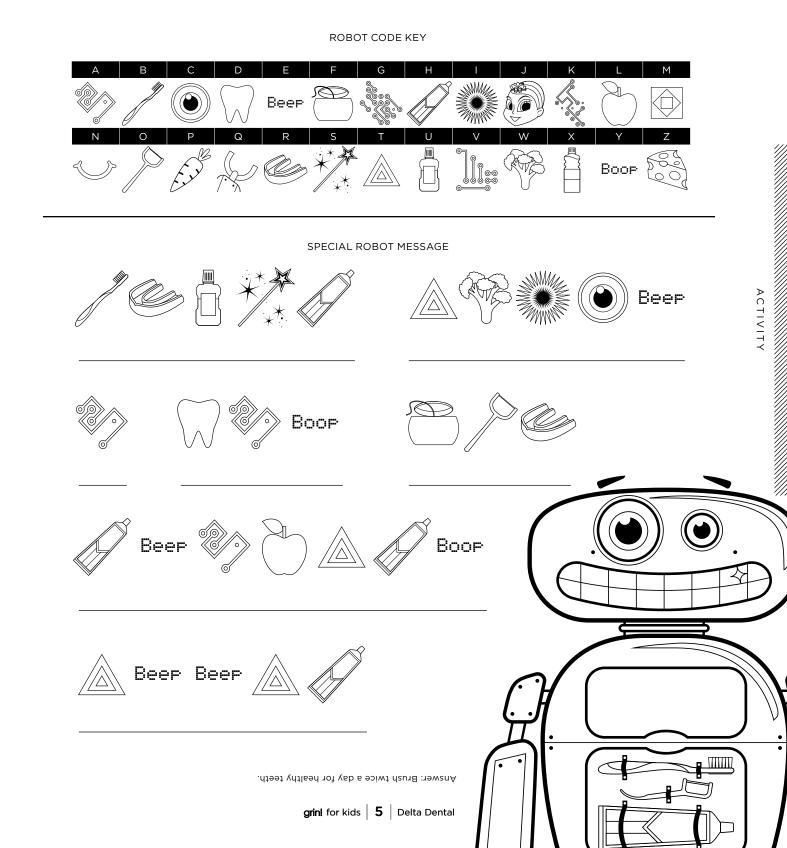
We asked a dentist and dental hygienist what kids want to know about a healthy smile. Here are some questions they've been asked and their answers. Can you think of other questions you'd like to ask?



### grin! 🕅 **kid** 🔊

# Crack the robot code

Riley Robot has programmed these words in a special secret robot code. Good thing you have the key to the code! Use it to solve the puzzle. *Hint: It's a sentence about your smile.* 



### grin! 🖗 **k i D** 🗊

# Experiment:

# Fab floss

There's a great reason to floss every day. Floss removes food and a sticky film called plaque that get stuck between your teeth. It reaches places that you can't with a toothbrush. That's why brushing and flossing go together!

Try this experiment to see just how well floss removes food from your teeth. On a separate piece of paper, write down what you think will happen and the final results of your experiment.

Here's what you need

- Rubber glove
- Jar of smooth peanut butter
- Old toothbrush

• Water

- Dental floss
- A grown-up to help

• Spoon

#### Here's how to do the experiment

Put on a rubber glove and hold your fingers apart.

Have a grown-up spread peanut butter between your fingers. 6.....

3

Squeeze your fingers together tightly.

(4)

Wet an old toothbrush and try to brush the peanut butter away. (You won't need toothpaste for this experiment, but don't forget to use it when you brush your teeth!)

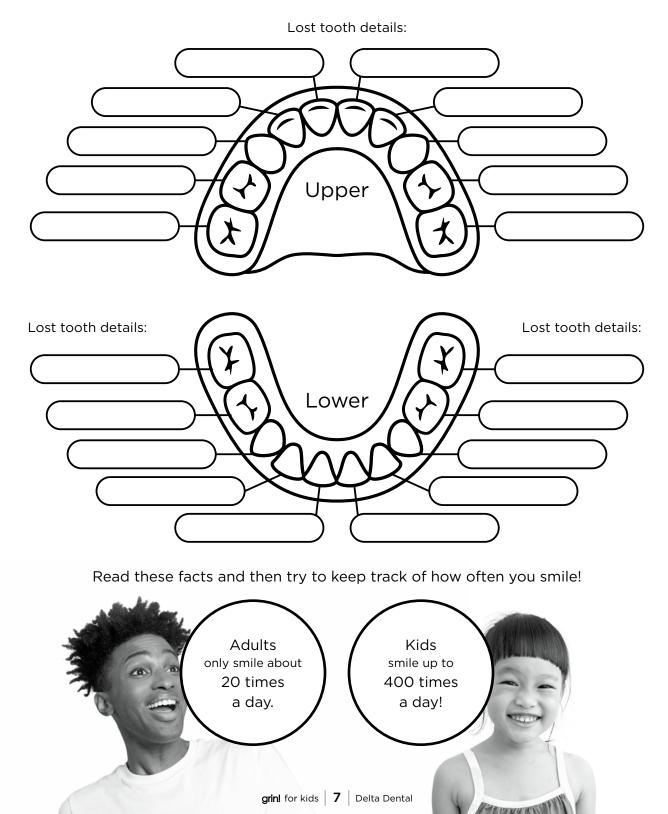


Have a grown-up try to remove the peanut butter with dental floss.

# grin! 🕅 🕷 🗖 💭

# Keep track of your lost teeth

Each time you lose a tooth, color it on your tooth tracker. Make sure to write down details like when and where you lost the tooth. Go to pages 17-18 to become a whiz at knowing the names of your teeth.



### grin! 🕅 **K 🕯 D** 🗊



# **Travel with the Tooth Fairy** When you lose a tooth, you may leave it in a special place, like

under your pillow. When you wake up, you may find the Tooth Fairy has taken the tooth and left money or a gift. That's a good trade!

The Tooth Fairy is very busy visiting children in the United States, Canada, Great Britain, Australia and other countries. The world is big and even the Tooth Fairy can't be all over the place. In some countries, her friends do the job. Let's meet them!

USA

Passport No.

TF123456

• PASSPORT



Surname FAIRY Given Names TOOTH Nationality UNITED STATES OF AMERICA F Date of hirth 28 FEB 1927 Place of birth NEW YORK, U.S.A. Date of expiration FEBRUARY 2029 Date of issue **FEBRUARY 2019** 

P<USA<<<FAIRY<<<<TOOTH<<<<<<<< TF123456<<<4UNITEDSTATESOFAMERICA<<<<<<12

> Tooth Bunny In El Salvador, a friendly rabbit gathers children's teeth and leaves money behind.

Θ

R

ß

### Magical Mouse

In Argentina, kids leave their teeth in a glass of water to exchange for coins or candy from a magical mouse.



 $\mathcal{L}$ 

#### Lost and tossed Children in China throw

their lost teeth on the roof or the ground. In Egypt, kids fling their teeth at the sun.

#### Tooth Rat

Children leave their lost teeth on windowsills in the Philippines so this rat can pick them up and get to the next house quickly.

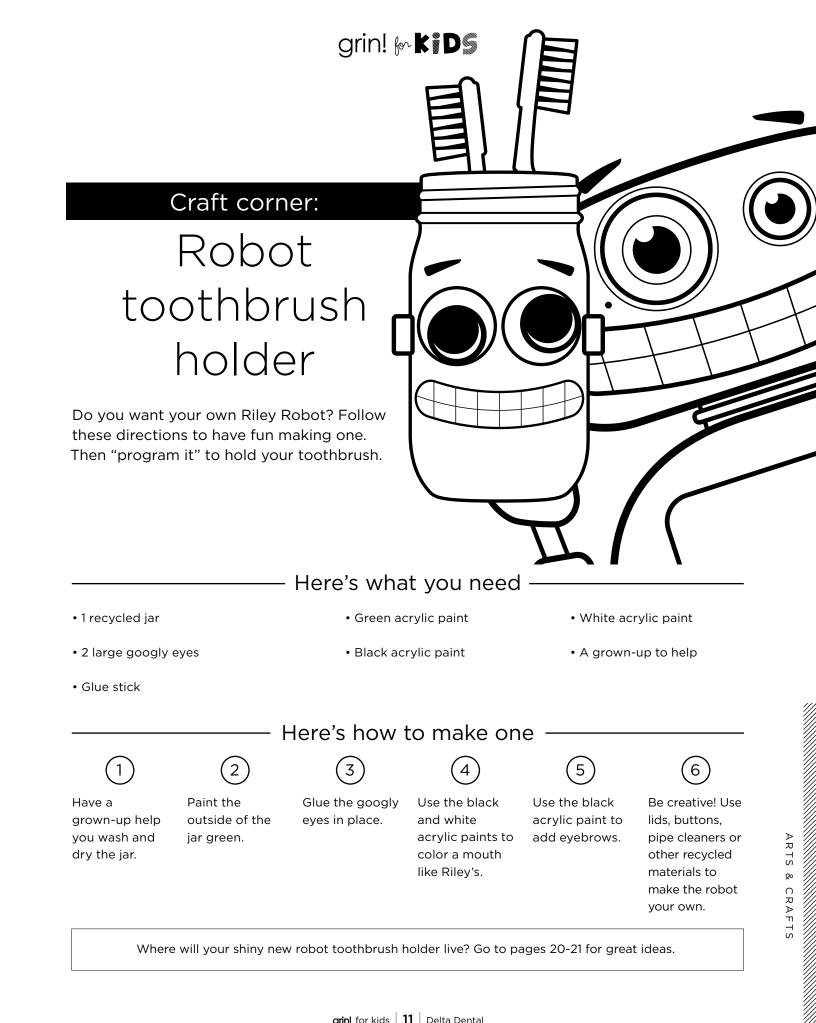
# grin! 🕅 K 🕯 D 🏐

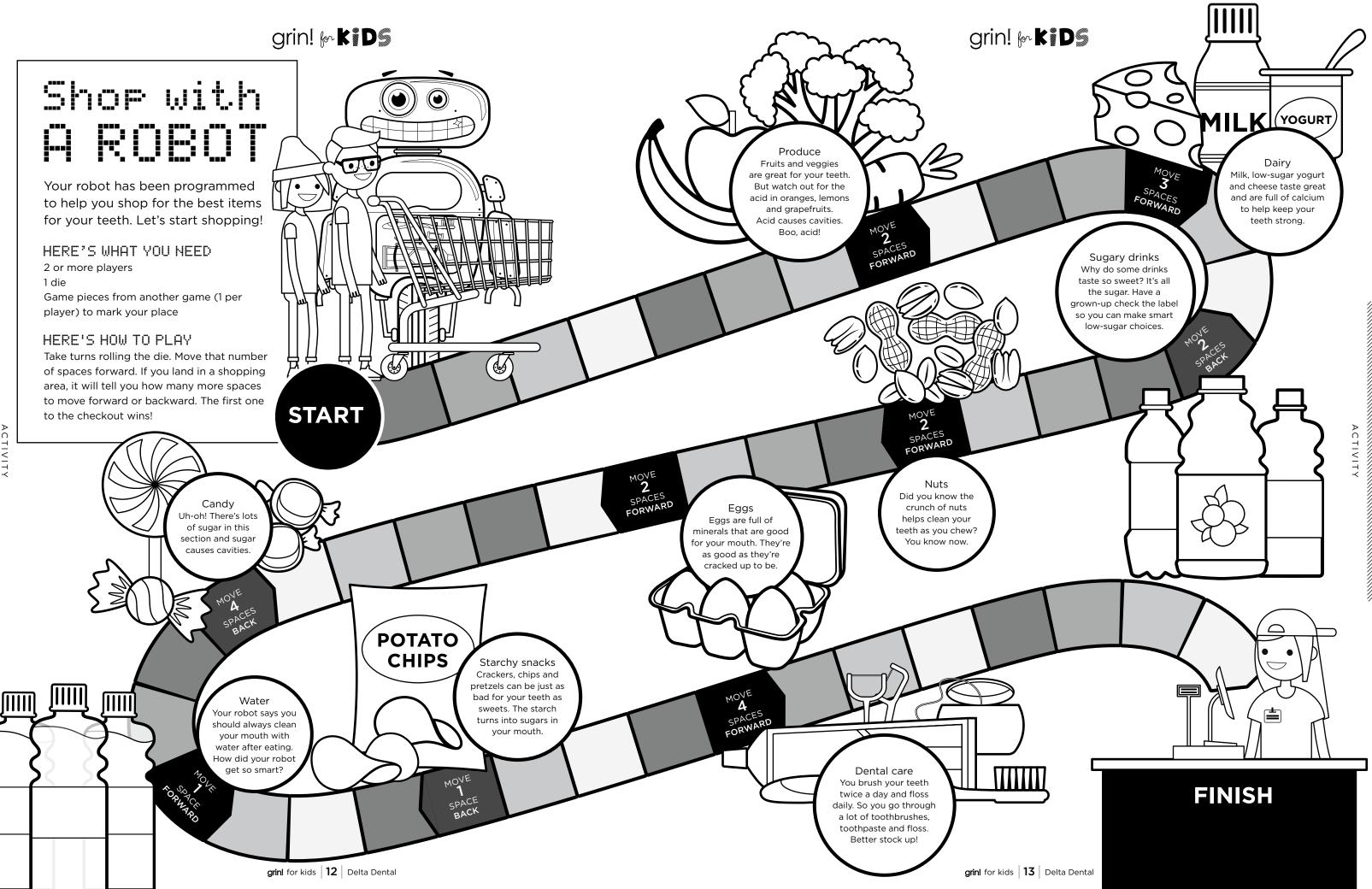
# Defeat your mouth monsters!

When you brush twice a day and floss every day, you help defeat mouth monsters. Celebrate your victory by coloring a picture each day after you brush and floss.

Have an adult help download more copies of this page at grinforkids.com/mouthmonsters or make extra copies before you start so you can color every week.







# Keep your guard up

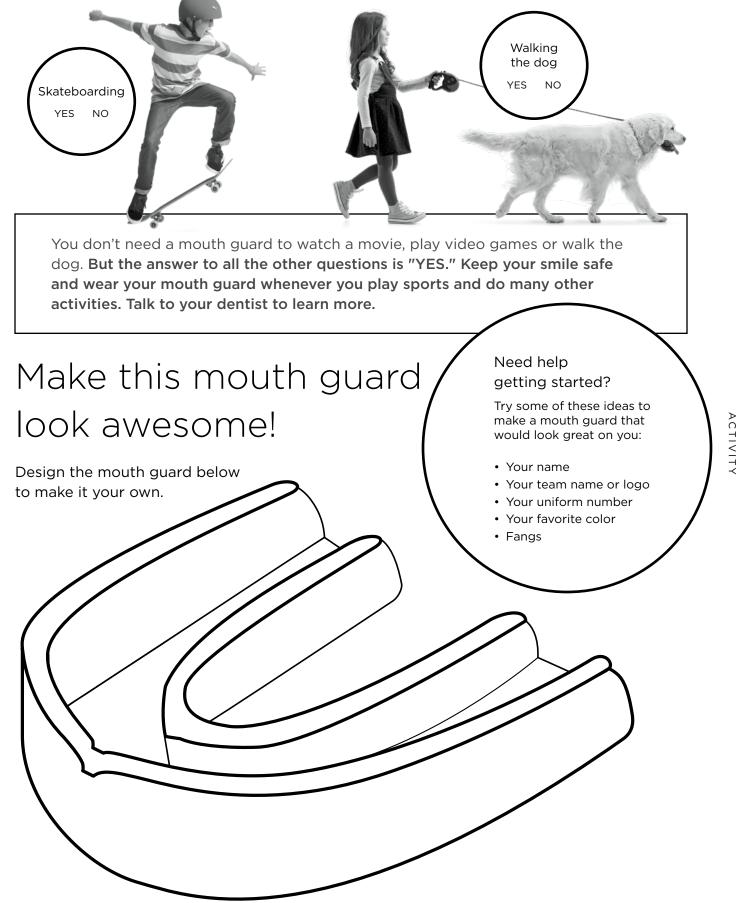
Sports and activities are fun! They're even more fun when you avoid injuries. That's why you should wear a mouth guard. A mouth guard is a little plastic piece that fits in your mouth and around your teeth to help protect your teeth, gums and lips.

Think mouth guards are just for football? Mark "YES" or "NO" if you think mouth guards should be used for these sports and activities:

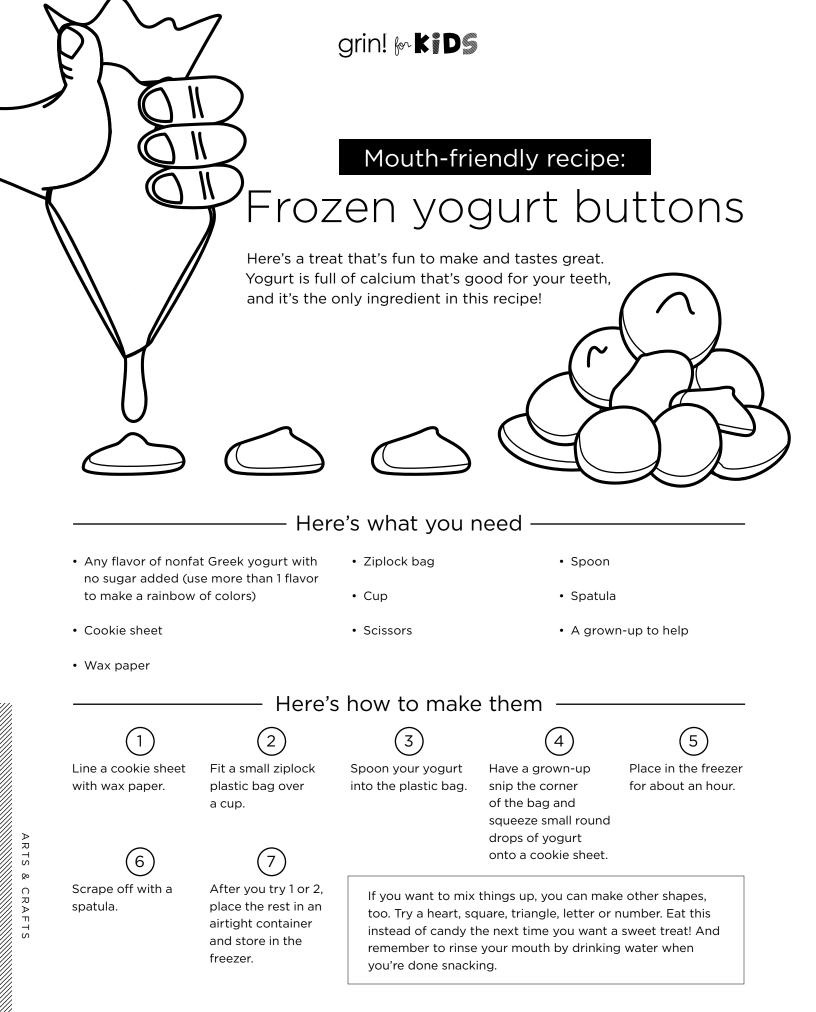


Skateboarding YES NO

Design the mouth guard below to make it your own.




### grin! 🕅 🕷 🗖 🗊



### grin! 🕅 🗱 🗖 🗊

# Get to know your teeth

Cut out these trading cards so you can get to know more about your teeth anywhere you go.

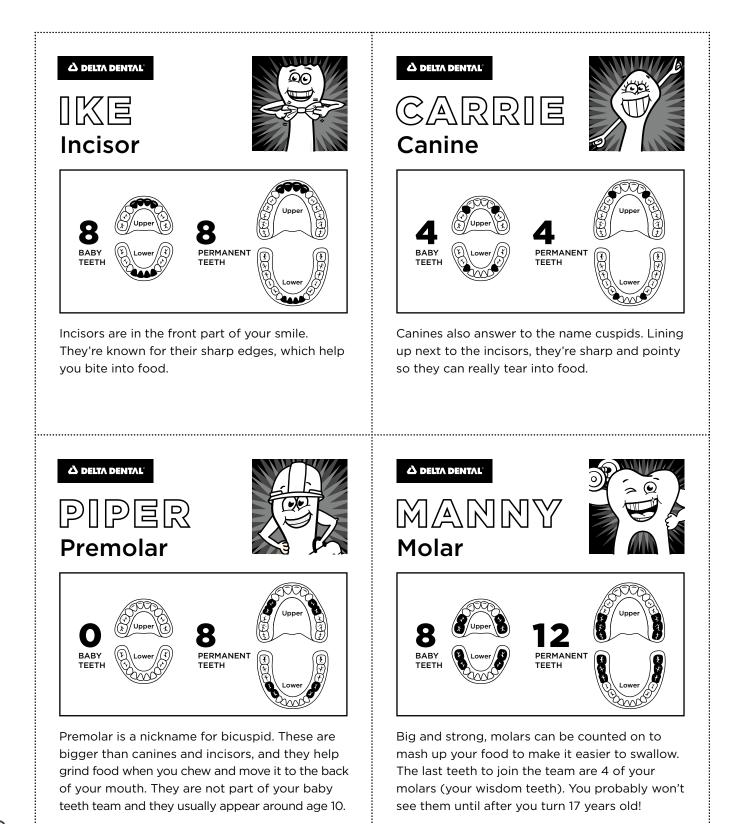


ARTS & CRAFTS

### grin! 🕅 🗱 🗖 🗊

#### Your teeth make up an awesome team!

See how they work together to help you eat, smile and more.

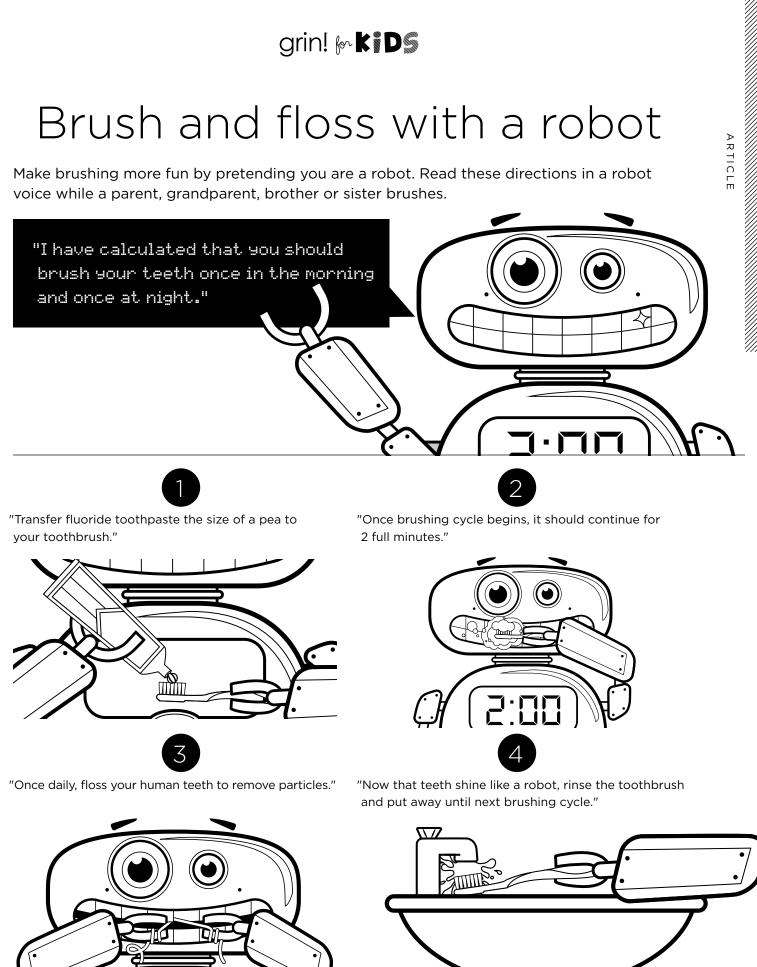


ARTS & CRAFTS

# grin! for **k D**

# Brush and floss with a robot

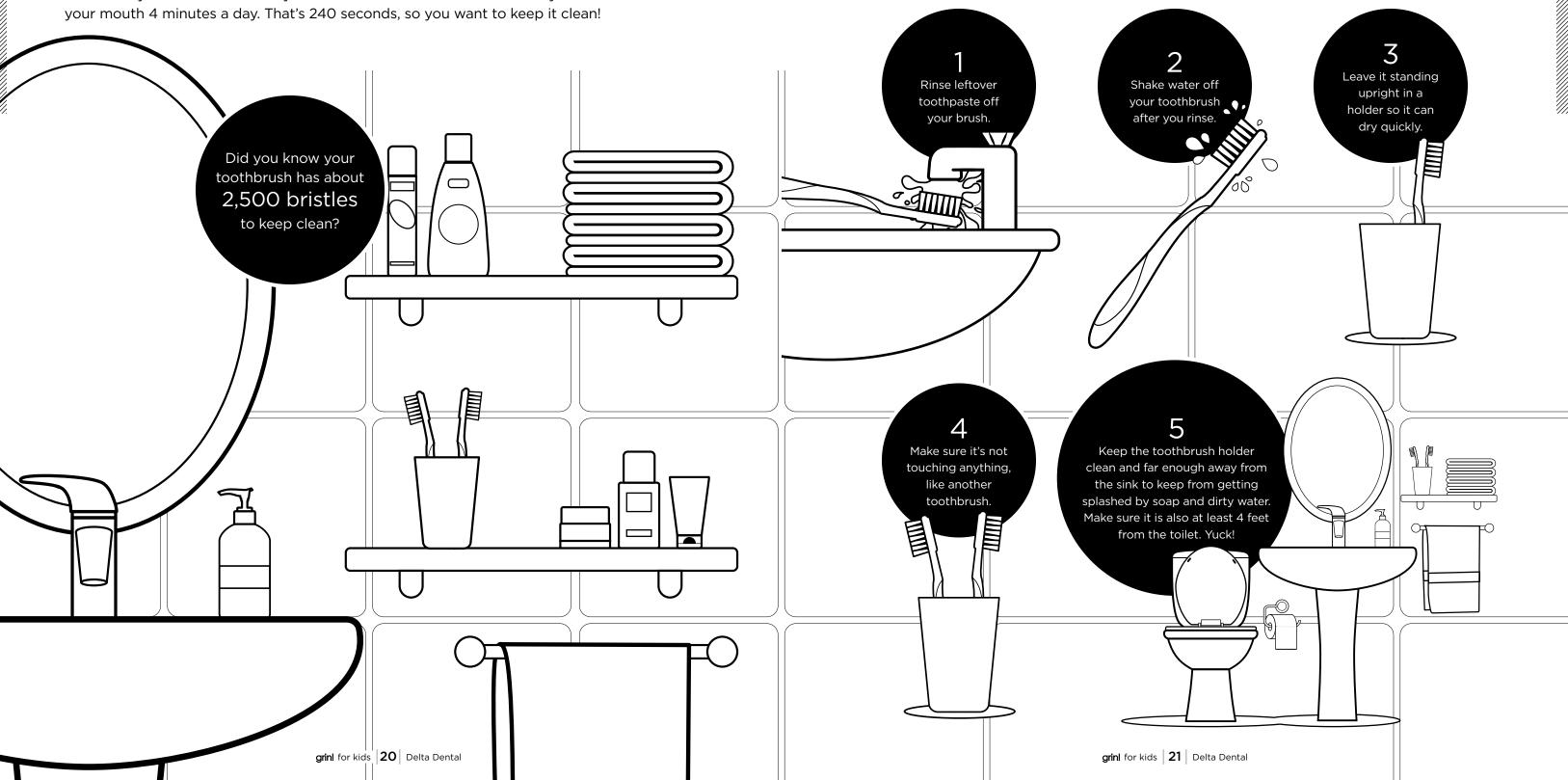
Make brushing more fun by pretending you are a robot. Read these directions in a robot voice while a parent, grandparent, brother or sister brushes.



# Where should you keep your toothbrush?

You brush your teeth twice a day for 2 minutes each time. That means your toothbrush is in your mouth 4 minutes a day. That's 240 seconds, so you want to keep it clean!

# Follow these tips to keep it clean when you are done brushing:



### grin! 🕅 Ҝ 🗗 🗊

ARTICL

# grin! 🕅 🕷 🗖 💭

# Name your toothbrush

Have you named your toothbrush? After all, you see each other twice a day! So why not get friendly with your toothbrush? Giving it a name is fun!

Help us add to this list of names for your toothbrush. Be creative!

- Bristly
- Miss or Mr. Brushington
- The Plaque Attacker
- Buddy
- Molar Sanitizing Apparatus (Our robot came up with that one!)

Mc Toothy

#### Use this code to add another name to your list.

А

В

Е

F

1

J

1

М

Brushy

Bristles

Tooth Polisher

Twice-a-Day

K Bacteria Buster

Friend of Floss

C Clean

D Healthy

Shiny

H Scrubber

Fresh

Bright

G Sparkly



Find the word next to the month you were born.

#### **BIRTH MONTH**

January	Governor
February	Major
March	Chief
April	Dr.
May	Coach
June	Professor
July	President
August	Captain
September	Super
October	General
November	Mayor
December	Your Royal
	Highness



For the second part of the name, find the word that goes with the first letter of your first name.

#### FIRST LETTER OF YOUR FIRST NAME

- N Rinse Me
- O Mouth Mate
- P Minty
- Q Smiley
- R Canine Cleaner
- S Good Breath
- ⊺ Toothpaste Pal
- U Routine
  - V Goodbye Gum Disease
  - W Cool
  - X Helper
  - Y Molar Mop
  - Z Robot Shiner
    - (Guess who suggested that one?)

Make sure to change your toothbrush or toothbrush head at least every 3 months. You can give it a new name when you change it. You could even name your floss, too!

### grin! 🕅 🕷 🗊 🗖 🇊

# Silly smiles

These giant teeth look pretty goofy in these pictures. Now paste a new picture onto this page. It could be your pet, parent, teacher or anyone. It could even be you. Then cut out an extra pair of giant teeth and glue it onto the picture. Give it its very own silly smile.

